

MAZDA MX-5 CUP

15-16-17 SEPTEMBER 2023
CM.COM CIRCUIT ZANDVOORT

Welcome

Secretary of the meeting



Race Director Team: Jaap Molmans

Bobbe Veldkamp / Kees Koning Max Braams/ Annemieke Veldkamp

Stewards: Gerard du Pre / Willem Keijzer
Leo Haastrecht/ Stefano Goossen

Ria Waterreus

Scrutineers: Wil Buis / Sven de Graaff

Team Relations: Eric de Jongh

Promotor:Renata Aartsen
Dick van Elk



Digital Notice Board







For direct event information please download the Sportity app and insert this password:

Mazda2023 VRM2023

Time schedule V15









Review Jack's Racing Day

BETCITY
MAZDA MX-5 CUP

- FIA Rain Light
- Driving standards





INCIDENTS – OVERTAKING ON THE INSIDE AT THE ENTRY OF A TURN

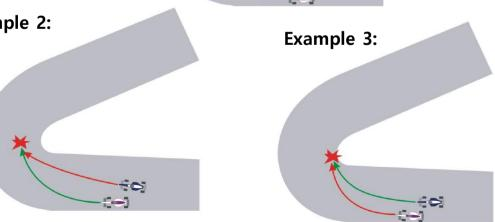


A penalty may be applied if (causing a collision)

- The inside car overshoots the corner and crashes in the outside car (goes too fast and causes a collision) (example 2)
- The outside car does not leave space for the inside car. The Outside Car must leave at least one car width space inside, allowing the attempt to pass
- (example 3)



Example 1:



INCIDENTS – OVERTAKING ON THE INSIDE AT THE EXIT OF A TURN



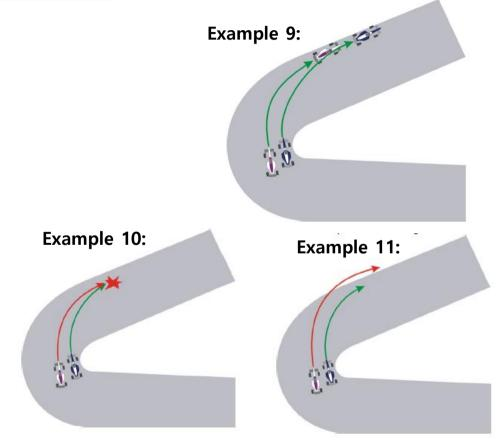
However, If the car on the inside is faster, in front or at least fully alongside after the apex, the car on the outside must lift off and let the car on the inside pass.

The Car on the Outside must give way for the car on the inside (Example 9).

Penalty if:

The car on the outside dies not lift off and causes a collision (Example 10).

The Car on the outside stays in front using run-off area's (Example 11).



The Circuit



Circuit Zandvoort

- Length: **4.259** meter

- Direction: Clockwise

- Start: **Standing start**

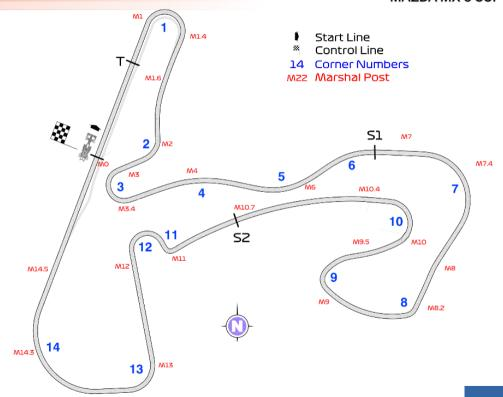
Pole Position: Left Side

Practice starts: Pit-Exit

- Penalty Area: Underneath Podium,

- Pitlane Speed: 60 KM/H

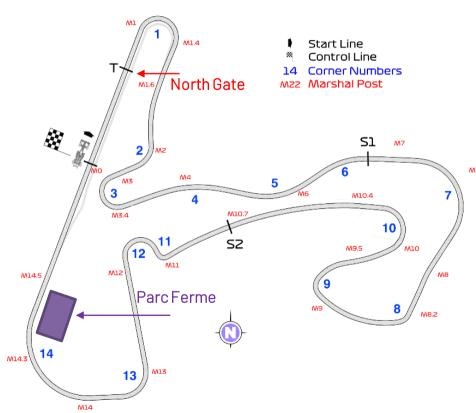
- Closed win: 0.018 sec



Logistics Training



KNAF



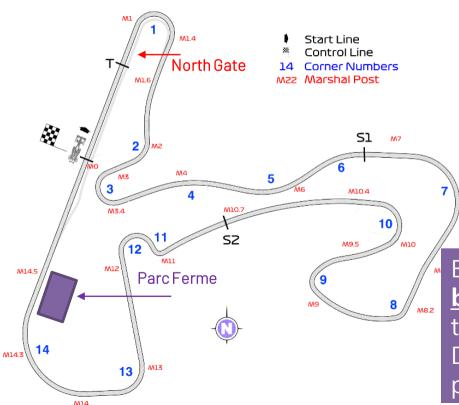
- Pre-Assembly Area is at BOX 00 for cars who are located in Paddock 1 and 2.
- Free Practice and Qualifying will be started from the pitlane.
- At the end of Free Practice, all cars will leave the track using the Pit Lane Entry. Cars who have their
 Team on the paddock (1 or 2) can leave the pitlane using the BOX 24 at the Pit Lane Exit

At the **end** of **Qualifying**, **all cars** will leave the track using **MP13** at T13 and head directly to **Parc Ferme**.

Please be reminded that AIM datalogger need 1 minute to make connection before going on track

Logistics Races





- Pre-Assembly Area is at Box 00 for cars who are located in Paddock 1 and 2.
- Cars will put in order on the GRID
- At the end of Race, Top 3 race will continue to the pitlane, all other cars, will leave the track using MP13 at T13 and head directly to Parc Ferme.
- Top 3 cars head into pitlane and will be drive by team to Parc Ferme

Be ready to go on track <u>20 min.</u> <u>before</u> the official session starting time.

Don't go into the pitlane, till the previous session is finished



Pit in








Pit out – new situation






It is **NOT ALLOWED** to line up in front of the pit exit light, while it is **RED**



Pit out





Practice Starts


Only during final 5 minutes of FP1 and FP2

Not allowed during qualifying



Penalty Box













Black Flag





Warning Flag



White Line Pit Exit







Basics – Starting Procedure



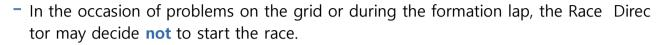
- Please have a teammember on your starting position
- 5 minute procedure
- Wait for the warm-up lap to start (green flag & green lights in gantry)
- Grand prix start






Start delayed





The start will be aborted.



- In this case, the red lights on the starting gantry remains red and orange lights will flash.
- The sign Start Delayed will be displayed
- A new formation lap will follow, when the green lights on the gantry have been activated. NO START OF THE RACE



Run off T1







Rejoin exit T1







Runoff T1, T8 and T11/12








Run off T8









Run off T11






Asfalt run off area



Finish Control Line | Signalling Area







DIGIFLAGS





Flags and Digiflags have the same meaning

In case of contradicting flags: the safety flags go first



MYLAPS RaceLink Club



Mandatory two-way communication device for this event

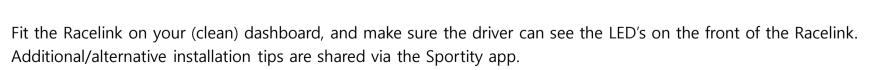
It does <u>NOT</u> replace your current timekeeping transponder. **Make sure that the timing transponder is fitted correctly!**

Race Control can see:

- Live GPS location
- Live GPS speed

Race Control can send:

- Full Course Flags
- Sector Flags (no blue)
- Personal Flags





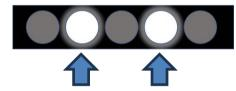


MYLAPS RaceLink Club




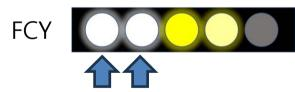
Fit the Racelink on your (clean) dashboard (or an alternative location), and make sure the driver can see the LED's on the front of the Racelink. Additional installation tips are shared via the Sportity app.





KNAF





After the last session of each day the RaceLink will be collected in Parc Fermé and you receive it before the first Session of the next day

Flag Signals – Yellow Flag





- Reduce your speed!
- Double waved yellows: be prepared to change line or to stop
- No overtaking till you past the green flag
- Signal of Danger



FCY OCC





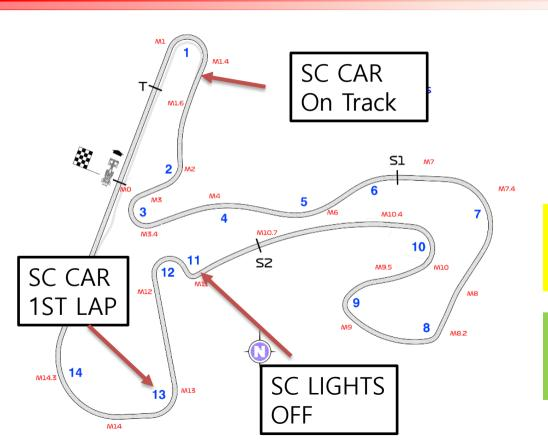
- Release the throttle to 80 KpH
- Don't brake on a straight
- No Overtaking
- Watch out for interventions vehicles on track
- Full Track green: Start racing immediately



Safety car









SAFTEY CAR PROCEDURE
YELLOWS FLAGS + BOARDS "SC"
NO OVERTAKING
WATCH OUT FOR INTERVENTION VEHICLES

SAFTEY CAR ENDING

RESTART FROM THE CONTROL LINE

1 SINGLE WAVED GREEN FLAG AT THE LINE
OVERTAKING ALLOWED AFTER THE CONTROL LINE



Flag Signals – Red Flag





- Reduce Speed. Be Prepared to Stop!
- Session is Suspended
- Follow Marshall's Instructions
- In the first 2 laps of the race, complete restart of the races. Pitlane will be opened for a small period.

Free Practice & Qualifying All cars into pitlane


Race

All cars in 1 line before the finish line Near Grid position 15

Track Limits T3




Tracklimits!





Safety – Stopping on Track





 An orange armco means an opening in the guardrail.

It's a safe place to park your car
 after a technical defect



Extra information



- $\overline{}$ Race 1 \rightarrow top 10 of the qualification will be reversed on the starting grid
- $\overline{}$ Race 2 \rightarrow Top 10 will be conform the results of the qualification
- Too late at the pit exit → start from the pitlane
- Leave the camera in your car after the race
- Cars which are recovered with a flatbed from trackside will be dropped in Parc Ferm é area
- Don't block the road behind the pitsboxes with personal cars or team equipment



Driving Conduct



Examples

- Jumpstart
- Ignoring flag signals or Instructions from marshals
- Overtaking under yellow, red or after chequered flag
- Speeding under FCY, Pit lane, Yellow.
- Dangerous driving behaviour with or without contact
- Unsportsmanlike behaviour
- Change direction more than once
- Take advantage of an unclear situation
- Track limits



Driving Conduct



Penalties will be applied based on a fixed penalty list

- Deleting (fastest) lap time(s)
- Time penalty
- Position penalty
- Grid penalty
- Starting from pitlane
- Drive through
- Stop and Go
- Stewards decisions

Penalty can come with extra point(s) on your licence:

5 Points drop of 3 places on the grid next race

8 Points drop of 10 places on the grid next race

10 Points Start from pit lane next race



STATE OF ART RACING

